Enhanced Electrochemical Reduction of CO₂ Catalyzed by Cobalt and Iron Amino Porphyrin Complexes

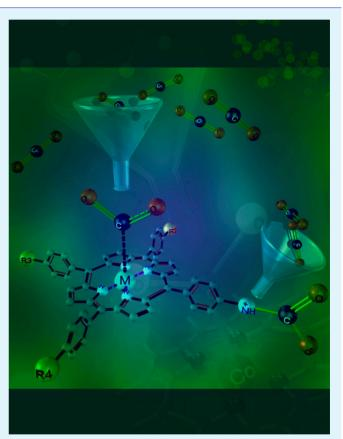
Maryam Abdinejad,[†] Ali Seifitokaldani,[‡] Caitlin Dao,[†] Edward H. Sargent,^{*,‡} Xiao-an Zhang,^{*,†} and Heinz Bernhard Kraatz*^{,**}

[†]Department of Physical and Environmental Sciences, University of Toronto Scarborough, 1265 Military Trail, Toronto, ON M1C 1A4, Canada

 $^{
m t}$ Department of Electrical and Computer Engineering, University of Toronto, 10 King's College Road, Toronto, Ontario MSS 3G4, Canada

S Supporting Information

ABSTRACT: Metallo-porphyrin complexes such as cobalt and iron porphyrins (CoP and FeP) have shown potential as electrocatalysts for CO₂ reduction. Here we report that introducing amino substituents enhances the electrocatalytic activity of these systems toward CO₂ reduction through a dual active site approach. We developed a flexible synthesis of Coand Fe-porphyrins having variable amino groups and found that monoamino FeP reduces CO_2 to carbon monoxide (CO) at ambient pressure and temperature with competitive turnover numbers (TONs). This efficiency enhancement approach opens a new path to designing and optimizing next generation homogeneous catalysts.



KEYWORDS: carbon dioxide reduction, carbon dioxide capturing, homogeneous electrocatalysts, cobalt porphyrin, iron porphyrin, amino porphyrins

nthropogenic climate change^{1,2} associated with increased carbon dioxide (CO₂) levels^{3,4} mandates, among other strategies, the electrochemical reduction of CO₂ to valueadded chemicals. The goal is to upgrade CO₂ into a chemically stored form of energy source using renewable electricity.⁵⁻¹⁰ Homogeneous catalysts offer the potential for high catalytic activity and selectivity even under mild conditions. And although such systems may have limited industrial applications at this point,^{1-4,11-14} homogeneous systems offer tunability

and allow a more systematic optimization and can then be converted to heterogeneous systems downstream.¹⁵⁻¹⁸

A series of low-oxidation-state transition metal cyclams, porphyrins, and phthalocyanines have been favored as homogeneous electrocatalysts for CO2 reduction reactions in recent years.¹⁹⁻²² Structural changes of the porphyrin ligand

Received: November 3, 2018 Accepted: January 30, 2019 Published: January 30, 2019

have been shown to modulate the catalytic activity of the metal center, making the study of substituent effects a promising avenue of research.²² Cobalt- and iron-based porphyrins are two of the most popular metallo-porphyrins for this purpose.^{20,23,24} Since interactions between the ligand, the metal center, the CO₂ adsorbate, and reduced products are critical,^{25–27} a judiciously selected substitution pattern on the porphyrin is imperative, as it allows influence over the electronic structure of the system, which in turn influences its catalytic activity.²²

The reactivity of amino groups and CO_2 to form carbamates has been well studied.^{27–30} Recent studies have built upon this body of work and introduce N–H groups as substituents to enhance the activity of different metal ligands.^{31,32}

Savéant and co-workers explored the use of metalloporphyrins for the electro-reduction of CO_2 to CO and demonstrated in an elegant study that it involves proton coupled electron transfer (PCET).³³ Moreover, examples of amine-directed PCET have been demonstrated previously.³⁴

We hypothesized that the use of an amino group that is directly tethered to a porphyrin will essentially enable the system to function as a single unit, where the amino group captures CO₂, thereby enhancing the activity of the catalyst. Moreover, it was hypothesized that the activity of the catalyst is tunable,^{35,36} as a function of the number of amino substituents. Our goal was to investigate systematically the effect of amino substituents on the catalytic efficiency of metalated tetraphenylporphyrin (TPP) (1a) complexes for CO₂ reduction. We report the synthesis of Co and Fe-amino-porphyrin complexes and their catalytic activity for CO₂ reduction in DMF. To this end, we prepared a series of symmetrical and asymmetrical NH₂-substituted porphyrins (Scheme S1, 3a-3h and 4a-**5b**).³⁷⁻³⁹ We started our investigations with cobalt-porphyrin compounds and compared the catalytic activity of the most efficient cobalt-porphyrins 4a-4b with that of similarly substituted iron-porphyrin complexes 5a-5b as shown in Figure 1.

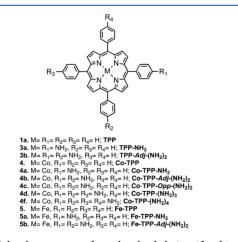


Figure 1. Molecular structure of metalated cobalt 4a–4f and iron 5a–5b amino phenyl-porphyrin complexes.

The amino- and nitro- derivatives were characterized using ¹H NMR spectroscopy (see Figures S1–S12). Metalations of the porphyrins were monitored by UV–vis spectroscopy, and the products were confirmed by mass spectrometry.^{40–43} Figure S14 and Table S2 provide an overview of the UV–vis spectroscopic data of the various amino-porphyrins, while

Table S3 provides an overview of the corresponding Co and Fe complexes. The presence of NH_2 substituents at the *meso* position resulted in a slight red shift of the Soret band compared to TPP. As the number of NH_2 groups increased, the Soret bands are increasingly red-shifted, demonstrating a greater distribution of charge toward the porphyrin core.

Addition of CO_2 to a solution of amino-porphyrins 4a-4f may proceed via carbamate formation involving the amino substituent or direct CO_2 coordination to the metal center. Organocarbamate formation was originally reported by Caplow⁴⁴ in 1968 and studied in more detail by Danckwerts⁴⁵ and Kortunov.^{29,46} The mechanisms of CO_2 reduction in aqueous and nonaqueous solvents has been widely studied, suggesting an interaction between the carbon atom of CO_2 and the metal centers of cobalt and iron. It was also found that more negative potentials (i.e., larger overpotential) are needed in aqueous solutions.^{36,23,33,47-50}

As depicted in Figure 2, protonation of the free amine to produce molecules (I) and (II) results in a stronger electron-

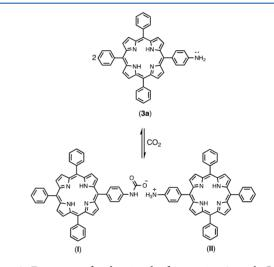


Figure 2. Formation of carbamic salt after purging 3a with CO2.

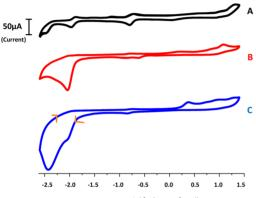
withdrawing ability, which in turn causes more positive applied potential (the formation of the carbamate is indicated in Figure \$13 using Fourier-transform infrared spectroscopy (FT-IR)).

Cyclic voltammetry (CV) experiments of TPP (1a) and TPP-NH₂ (3a) were performed in the presence and absence of CO₂ (Figure S15) to uncover the effects of the amino group in the formation of the carbamic salt complex (I + II) in Figure 2. Comparison of the total charge of 1a (-0.05 μ C) and 3a (-0.58 μ C) shown in Figure S16 and Table 1 with the saturated 4a (-1.00 μ C) with CO₂ in DMF solution shows an increase in the reductive current of the cobalt-porphyrin system. The current enhancement in the presence of CO₂ could be due to hydrogen evolution or the reduction of CO₂ itself.

To clarify the mechanism and discern if hydrogen evolves, we ran these studies in a nonaqueous (Figure 3A and 3B) as well as aqueous environment (Figure 3C). By adding water the starting material, 4a, is regenerated (Figure 2), and a more negative potential and higher efficiency were observed, a finding we attribute to the electron-donating nature of the NH₂. Adding water as a proton source to the electrolyte solution enhances the catalytic current and confirms the catalytic peak at -2.04 V is related to CO₂ reduction, and not

compd	coulomb (C)	[CO] ppm	[H ₂] ppm	[MeOH] ppm	FE% (CO)	FE% (MeOH)	FE% (H ₂)	TON	TOF/h^{-1}
1a	5×10^{-5}	0	737	0	0	0	100	0	0
3a	5×10^{-4}	0	1774	0	0	0	100	0	0
4	2×10^{-4}	299	1476	0	1	0	98	17 (CO)	6
4a	1×10^{-3}	1233	7498	4	0.4	0.03	99	0.5 (MeOH), 196 (CO)	0.18 (MeOH), 65 (CO)
4b	3×10^{-4}	826	10496	2	8	0.4	99	0.3 (MeOH), 134 (CO)	0.09 (MeOH), 45 (CO)
4c	3×10^{-5}	418	9867	1	0.3	0.008	99	0.06 (MeOH), 23 (CO)	0.02 (MeOH), 7 (CO)
4d	1×10^{-5}	537	16793	1	0.4	0.006	99	0.04 (MeOH), 30 (CO)	0.01 (MeOH), 10 (CO)
4f	2×10^{-5}	329	18304	0	0.2	0	99	0 (MeOH), 18 (CO)	0 (MeOH), 6 (CO)
5	5×10^{-4}	8572	1594	0	27	0	72	663 (CO)	332
5a	2×10^{-3}	34997	2500	0	49	0	50	2267 (CO)	945
5b	3×10^{-4}	30870	2771	0	36	0	63	1663 (CO)	554

Table 1. Product Analysis of the Constant Potential Electrolysis for the CO ₂ Reduct



Potential/V (vs. Ag/AgCl)

Figure 3. Cyclic voltammograms (CV) of 0.01 mM of (A) 4, (B) 4a, and (C) 4a with 5% H₂O; under CO₂ in 0.1 M NBu₄PF₆ and DMF solutions. Conditions: scan rate, 100 mV s⁻¹; working electrode, glassy carbon; reference electrode, Ag/AgCl; counter electrode, platinum

the competitive hydrogen evolution peak observed at the much more negative potential of -2.42 V (Figure S17 and Table S4). To a 5 mL electrolyte solution, adding 0.25 mL of water shifts the catalytic peak potential from -2.35 V to -2.42 V, which arises from hydrogen evolution.

After observing higher reductive currents for compound 4a in comparison to 4 and 3a, experiments were performed on porphyrins having more than one amino substituent. Our studies show that an increased number of amino substituents significantly decreases the catalytic current (4a, $-1.00 \ \mu$ C; 4f, $-0.02 \ \mu$ C; see Table S5 and Figure S18).

Substituent effects on FePs complexes for reduction of CO_2 to CO have been well studied.^{22,26,33,34} To expand on this research, we chose to compare the reductive capabilities of the iron-porphyrins **5a** and the Fe-*adj*-amino-porphyrin **5b**, which demonstrated the best efficiency with cobalt **4a** and **4b**. Our results show that higher catalytic efficiencies were observed for Fe versus Co catalysis (Figure S20).

Table 1 provides an overview of our electrocatalytic reduction experiments. It is evident that significant differences between the electrochemical characteristics and the electronic spectra of the cobalt-amino-porphyrin, iron-amino-porphyrin, and free amino-porphyrin compounds were observed. We found that a small amount of cobalt-amino porphyrin complexes in parallel undertook an alternative electrocatalytic CO_2 reduction pathway different from that of their iron analogues that led to formation of a small amount of methanol.

No methanol was observed in the absence of the amino substituent (Co-TPP, 4), nor for the Fe systems 5, 5a, and 5b, demonstrating the necessity of both cobalt and the $-NH_2$ substituent in the formation of methanol. Although GC-MS supports the formation of methanol (see Figure S22) which was further confirmed by D₂O addition to DMF solutions (see Figure S24), the experiments conducted to confirm the production of methanol were not sufficient to unequivocally satisfy this claim. Further experiments involving ${}^{13}CO_2$ would be necessary to remove any doubt of methanol impurities, which will be investigated in future work.

The TONs and TOFs for CO formation were higher than those observed for the corresponding Co analogues. It has been shown that CoTPP performs poorly in DMF with a slow reaction for CO₂ electroreduction since $[Co^{I}TPP]^{-}$ reacts slowly with CO₂ in DMF,²⁴ which will be much faster in the case of iron porphyrin compounds. In the case of iron porphyrin compounds, the Fe-CO₂ interaction is weaker which causes less energy to cleave the C–O bond, therefore resulting in higher efficiency.⁵¹

TOFs were calculated using the catalyst concentration in the solution, an approach that underestimates the activity of the catalyst.⁵² The TOF and TON comparison of different catalysts is more meaningful when all reaction conditions, including the type of solvent, electrolyte, and electrodes, are the same. The TOF and TON of a variety of homogeneous catalysts have been compared,53 introducing FeTDHPP and $Re(bpy)(CO)_3$ with the highest TOF of 0.5/s and 0.3/s, respectively.^{26,54} A later study by Savéant involving fluorinated porphyrin catalysis recorded TOFs of as high as 170/s; however, these findings were reported in the presence of phenol or acetic acid which act as an additional proton source.²⁶ In another comparative study between CoTPP (1 mM) and FeTPP (1 mM) using a glassy carbon plate with an area of 3 cm² in 0.1 M Bu_4NBF_4/DMF , CoTPP TONs of 3.8/ h and TOFs of 0.95/h over a 4 h time period were recorded.²⁴ The significant difference in electrochemical CO₂ reduction ability of CoTPP compared to that of FeTPP (TON of 60/h and TOF of 30/h)⁵¹ was attributed to the relative poor product selectivity and slow reaction rates observed in CoTPP.^{24,55,56} Similarly, we observed higher TONs and TOFs for the Fe-porphyrin systems compared to the Coporphyrin systems.

The TOFs were calculated based on the charge transfer considering the catalysts' concentration in solution (see Supporting Information). After applying a constant potential, both liquid and gas phases were analyzed using gas chromatography-mass spectrometry (GC-MS) and gas chromatography (GC), respectively.

In conclusion, the effect of different numbers of amino substituents on several metalloporphyrins was investigated for their effect on the electrocatalytic reduction of CO_2 . Here, a series of amino substituted Fe- and Co-porphyrins were designed and synthesized as new electrochemical catalysts for CO_2 reduction and their catalytic efficiencies were systematically examined. In contrast to previous work performed with homogeneous metallo-porphyrin catalysts,^{16,21,50,57-63} we sought to investigate the potential effects of amino group functionalization on the catalytic activity of both Fe and Co systems. It was observed that monosubstituted aminoporphyrins had the greatest efficiency among both the Fe or Co group in terms of TON and TOF improvement.

The cobalt-amino-porphyrin complexes were found to be more active for the hydrogen evolution reaction (HER) compared to their iron analogues, which could explain their lower reductive efficiencies. Electrochemical reduction of CO₂ is a multistep PCET process, which involves both electron transfer and proton transfer to the catalytic site at multiple intermediate stages with different oxidation states. Each microstep requires a different electronic microenvironment in order to achieve an optimal yield. In general, electronwithdrawing groups decrease the electron density and facilitate the transfer electrons to the catalytic center, but may concertedly impede the proton transfer step. Vice versa, an electron-donating group helps the proton transfer but disfavors the electron transfer. An optimal catalyst, therefore, would require a balance between the electron-donating and -withdrawing ability and, ideally, would be able to controllably alternate between the two to match the requirement at each microstep. The amino-group shows potential for such tunability. Even though $-NH_2$ is a classic electron-donating group due to its lone pair, protonation and/or conversion of -NH₂ to a carbamate will reverses its electron-donating effect. It is possible that the electron-donating and withdrawing effect of monoamino substituted porphyrins is better balanced for CO₂ reduction than that of the other amino-porphyrin derivatives, accounting for its higher relative catalytic activity. Whether and how this dynamic electronic interaction plays a role in CO₂ reduction is among the most interesting questions for future study.

Ongoing work exploring the mechanism of metalloporphyrin catalysts for the reduction of CO_2 will further increase understanding of the roles of amino substituents and their relationship with catalytic activity. This discovery provides a new approach to the design and optimization of next generation catalysts for electrochemical CO_2 reduction.

ASSOCIATED CONTENT

S Supporting Information

The Supporting Information is available free of charge on the ACS Publications Web site. The Supporting Information is available free of charge on the ACS Publications website at DOI: 10.1021/acsaem.8b01900.

Reagents and chemicals; preparation and characterization of nitro and amino porphyrin complexes; cyclic voltammetry; experimental and procedure details (PDF)

AUTHOR INFORMATION

Corresponding Authors

*E-mail: bernie.kraatz@utoronto.ca.

- *E-mail: xazhang@utsc.utoronto.ca.
- *E-mail: ted.sargent@utoronto.ca.

ORCID 6

Ali Seifitokaldani: 0000-0002-7169-1537 Edward H. Sargent: 0000-0003-0396-6495 Xiao-an Zhang: 0000-0001-9417-4228

Heinz Bernhard Kraatz: 0000-0002-7149-0110

Funding

This work was supported by NSERC DG 2016-06122 and 2016-06589 through Discovery Grants to H.B.K. and X.-a.Z., respectively, and by the Canada Foundation for Innovation, Canada Research Chair, and the Ontario Research Fund.

Notes

The authors declare no competing financial interest.

ACKNOWLEDGMENTS

We are grateful to the University of Toronto Scarborough for funding, University of Toronto Scarborough TRACES center manager Tony Adamo as well as Oleksandr Voznyy, Lei Dong, Billy Deng, Fengwang Li, Yuhang Wang, Nam Dae-Hyun, Sussanah Tran, and Evangeline Tsagarakis for all their support of this work.

REFERENCES

(1) Zhang, X.; Caldeira, K. Time Scales and Ratios of Climate Forcing Due to Thermal versus Carbon Dioxide Emissions from Fossil Fuels. *Geophys. Res. Lett.* **2015**, *42*, 4548–4555.

(2) Höök, M.; Tang, X. Depletion of Fossil Fuels and Anthropogenic Climate Change-A Review. *Energy Policy* **2013**, *52*, 797–809.

(3) Connell, S. D.; Kroeker, K. J.; Fabricius, K. E.; Kline, D. I.; Russell, B. D. The Other Ocean Acidification Problem: CO_2 as a Resource among Competitors for Ecosystem Dominance. *Philos. Trans. R. Soc., B* **2013**, 368, 20120442–20120442.

(4) Doney, S. C.; Fabry, V. J.; Feely, R. A.; Kleypas, J. A. Ocean Acidification: The Other CO₂ Problem. *Annu. Rev. Mar. Sci.* 2009, *1*, 169–192.

(5) Matlachowski, C.; Braun, B.; Tschierlei, S.; Schwalbe, M. Photochemical CO_2 Reduction Catalyzed by Phenanthroline Extended Tetramesityl Porphyrin Complexes Linked with a Rhenium-(I) Tricarbonyl Unit. *Inorg. Chem.* **2015**, *54*, 10351–10360.

(6) Dreyse, P.; Honores, J.; Quezada, D.; Isaacs, M. Electrocatalytic Transformation of Carbon Dioxide into Low Carbon Compounds on Conducting Polymers Derived from Multimetallic Porphyrins. *ChemSusChem* **2015**, *8*, 3897–3904.

(7) Olah, G. a.; Prakash, G. K. S.; Goeppert, A. Anthropogenic Chemical Carbon Cycle for a Sustainable Future. *J. Am. Chem. Soc.* **2011**, 133, 12881–12898.

(8) Olah, G. a.; Goeppert, A.; Prakash, G. K. S. Chemical Recycling of Carbon Dioxide to Methanol and Dimethyl Ether: From Greenhouse Gas to Renewable, Environmentally Carbon Neutral Fuels and Synthetic Hydrocarbons. J. Org. Chem. 2009, 74, 487–498.
(9) Qiao, J.; Liu, Y.; Hong, F.; Zhang, J. A Review of Catalysts for

the Electroreduction of Carbon Dioxide to Produce Low-Carbon Fuels. Chem. Soc. Rev. 2014, 43, 631-675.

(10) Kas, R.; Hummadi, K. K.; Kortlever, R.; Wit, P. De; Milbrat, A.; Luiten-olieman, M. W. J.; Benes, N. E.; Koper, M. T. M.; Mul, G. Electrochemical Carbon Dioxide Reduction. *Nat. Commun.* **2016**, *7*, 1–7.

(11) Liu, M.; Pang, Y.; Zhang, B.; De Luna, P.; Voznyy, O.; Xu, J.; Zheng, X.; Dinh, C. T.; Fan, F.; Cao, C.; Arquer, F. P. G. D.; Safaei, T. S.; Mepham, A.; Klinkova, A.; Kumacheva, E.; Filleter, T.; Sinton, D.; Kelley, S. O.; Sargent, E. H. Enhanced Electrocatalytic CO₂ Reduction via Field-Induced Reagent Concentration. *Nature* 2016, 537, 382–386.

(12) Seifitokaldani, A.; Gabardo, C. M.; Burdyny, T.; Dinh, C.-T.; Edwards, J. P.; Kibria, M. G.; Bushuyev, O. S.; Kelley, S. O.; Sinton, D.; Sargent, E. H. Hydronium-Induced Switching between CO_2 Electroreduction Pathways. *J. Am. Chem. Soc.* **2018**, *140*, 3833–3837. (13) Dinh, C. T.; Burdyny, T.; Kibria, G.; Seifitokaldani, A.; Gabardo, C. M.; Pelayo García De Arquer, F.; Kiani, A.; Edwards, J. P.; De Luna, P.; Bushuyev, O. S.; Zou, C.; Quintero-Bermudez, R.; Pang, Y.; Sinton, D.; Sargent, E. H. CO_2 electroreduction to Ethylene via Hydroxide-Mediated Copper Catalysis at an Abrupt Interface. *Science* **2018**, *360*, 783–787.

(14) Gabardo, C. M.; Seifitokaldani, A.; Edwards, J. P.; Dinh, C.-T.; Burdyny, T.; Kibria, M. G.; O'Brien, C. P.; Sargent, E. H.; Sinton, D. Combined High Alkalinity and Pressurization Enable Efficient CO₂ Electroreduction to CO. *Energy Environ. Sci.* 2018, *11*, 2531–2539.
(15) Lin, S.; Diercks, C. S.; Zhang, Y.-B.; Kornienko, N.; Nichols, E. M.; Zhao, Y.; Paris, A. R.; Kim, D.; Yang, P.; Yaghi, O. M.; Chang, C.

J. ovalent Organic Frameworks Comprising Cobalt Porphyrins for Catalytic CO_2 Reduction in Water. Support. *Science* **2015**, *349*, 1208–1213.

(16) Ambre, R. B.; Daniel, Q.; Fan, T.; Chen, H.; Zhang, B.; Wang, L.; Ahlquist, M. S. G.; Duan, L.; Sun, L. Molecular Engineering for Efficient and Selective Iron Porphyrin Catalysts for Electrochemical Reduction of CO_2 to CO. *Chem. Commun.* **2016**, *52*, 14478–14481.

(17) Hod, I.; Sampson, M. D.; Deria, P.; Kubiak, C. P.; Farha, O. K.; Hupp, J. T. Fe-Porphyrin-Based Metal-Organic Framework Films as High-Surface Concentration, Heterogeneous Catalysts for Electrochemical Reduction of CO₂. ACS Catal. **2015**, *5*, 6302–6309.

(18) Zahran, Z. N.; Mohamed, E. A.; Naruta, Y. Bio-Inspired Cofacial Fe Porphyrin Dimers for Efficient Electrocatalytic CO_2 to CO Conversion: Overpotential Tuning by Substituents at the Porphyrin Rings. *Sci. Rep.* **2016**, *6*, 24533–24537.

(19) Costentin, C.; Robert, M.; Savéant, J.-M. Catalysis of the Electrochemical Reduction of Carbon Dioxide. *Chem. Soc. Rev.* 2013, 42, 2423–2436.

(20) Costentin, C.; Robert, M.; Savéant, J.-M.; Tatin, A. Efficient and Selective Molecular Catalyst for the CO2-to-CO Electrochemical Conversion in Water. *Proc. Natl. Acad. Sci. U. S. A.* **2015**, *112*, 6882– 6886.

(21) Shen, J.; Kortlever, R.; Kas, R.; Birdja, Y. Y.; Diaz-Morales, O.; Kwon, Y.; Ledezma-Yanez, I.; Schouten, K. J. P.; Mul, G.; Koper, M. T. M. Electrocatalytic Reduction of Carbon Dioxide to Carbon Monoxide and Methane at an Immobilized Cobalt Protoporphyrin. *Nat. Commun.* **2015**, *6*, 1–8.

(22) Costentin, C.; Passard, G.; Robert, M.; Savéant, J.-M. Ultraefficient Homogeneous Catalyst for the CO_2 to CO Electrochemical Conversion. *Proc. Natl. Acad. Sci. U. S. A.* **2014**, *111*, 14990–14994.

(23) Leung, K.; Nielsen, I. M. B.; Sai, N.; Medforth, C.; Shelnutt, J. A. Cobalt–Porphyrin Catalyzed Electrochemical Reduction of Carbon Dioxide in Water. 2. Mechanism from First Principles. *J. Phys. Chem. A* **2010**, *114*, 10174–10184.

(24) Hu, X. M.; Rønne, M. H.; Pedersen, S. U.; Skrydstrup, T.; Daasbjerg, K. Enhanced Catalytic Activity of Cobalt Porphyrin in CO₂ Electroreduction upon Immobilization on Carbon Materials. *Angew. Chem., Int. Ed.* **2017**, *56*, 6468–6472.

(25) Costentin, C.; Robert, M.; Savéant, J.-M. Current Issues in Molecular Catalysis Illustrated by Iron Porphyrins as Catalysts of the CO_2 -to-CO Electrochemical Conversion. *Acc. Chem. Res.* **2015**, *48*, 2996–3006.

(26) Costentin, C.; Drouet, S.; Robert, M.; Savéant, J. M. A Local Proton Source Enhances CO_2 Electroreduction to CO by a Molecular Fe Catalyst. *Science* **2012**, 338, 90–94.

(27) Savéant, J.-M. Molecular Catalysis of Electrochemical Reactions. Mechanistic Aspects. *Chem. Rev.* 2008, 108, 2348-2378.
(28) Tlili, A.; Blondiaux, E.; Frogneux, X.; Cantat, T. Reductive Functionalization of CO₂ with Amines: An Entry to Formamide, Formamidine and Methylamine Derivatives. Green Chem. 2015, 17, 157–168.

(29) Kortunov, P. V.; Siskin, M.; Paccagnini, M.; Thomann, H. CO₂ Reaction Mechanisms with Hindered Alkanolamines: Control and Promotion of Reaction Pathways. *Energy Fuels* **2016**, *30*, 1223–1236.

(30) Kothandaraman, J.; Goeppert, A.; Czaun, M.; Olah, G. A.; Prakash, G. K. S. Conversion of CO_2 from Air into Methanol Using a Polyamine and a Homogeneous Ruthenium Catalyst. *J. Am. Chem. Soc.* **2016**, *138*, 778–781.

(31) Younus, H. A.; Su, W.; Ahmad, N.; Chen, S.; Verpoort, F. Ruthenium Pincer Complexes: Synthesis and Catalytic Applications. *Adv. Synth. Catal.* **2015**, 357, 283–330.

(32) Gunanathan, C.; Milstein, D. Bond Activation and Catalysis by Ruthenium Pincer Complexes. *Chem. Rev.* **2014**, *114*, 12024–12087. (33) Costentin, C.; Passard, G.; Robert, M.; Savéant, J.-M. Pendant Acid–Base Groups in Molecular Catalysts: H-Bond Promoters or Proton Relays? Mechanisms of the Conversion of CO_2 to CO by Electrogenerated Iron(0)Porphyrins Bearing Prepositioned Phenol Functionalities. *J. Am. Chem. Soc.* **2014**, *136*, 11821–11829.

(34) Costentin, C.; Drouet, S.; Passard, G.; Robert, M.; Savéant, J. M. Proton-Coupled Electron Transfer Cleavage of Heavy-Atom Bonds in Electrocatalytic Processes. Cleavage of a C-O Bond in the Catalyzed Electrochemical Reduction of CO₂. J. Am. Chem. Soc. **2013**, 135, 9023–9031.

(35) Goff, H.; La Mar, G. N. High-Spin Ferrous Porphyrin Complexes as Models for Deoxymyoglobin and -Hemoglobin. A Proton Nuclear Magnetic Resonance Study. *J. Am. Chem. Soc.* **1977**, *99*, 6599–6709.

(36) Walker, F. a.; Beroiz, D.; Kadish, K. M. Electronic Effects in Transition Metal Porphyrins. 2. The Sensitivity of Redox and Ligand Addition Reactions in Para-Substituted Tetraphenylporphyrin Complexes of Cobalt (II). *J. Am. Chem. Soc.* **1976**, *98*, 3484–3489.

(37) Meng, G. Z. G.; James, B. R.; Skov, K. a. Porphyrin Chemistry Pertaining to the Design of Anticancer Drugs. 1. The Synthesis of Porphyrins Containing Meso-Pyridyl and Meso-Substituted Phenyl Functional-Groups. *Can. J. Chem.* **1994**, *72*, 1894–1909.

(38) Kruper, W. J.; Chamberlin, T. A.; Kochanny, M. Regiospecific Aryl Nitration of Meso-Substituted Tetraarylporphyrins: A Simple Route to Bifunctional Porphyrins. *J. Org. Chem.* **1989**, *54*, 2753– 2756.

(39) Luguya, R.; Jaquinod, L.; Fronczek, F. R.; Vicente, M. G. H.; Smith, K. M. Synthesis and Reactions of Meso-(p-Nitrophenyl)-Porphyrins. *Tetrahedron* **2004**, *60*, 2757–2763.

(40) Nappa, M.; Valentine, J. S. The Influence of Axial Ligands on Metalloporphyrin Visible Absorption Spectra. Complexes of Tetraphenylporphinatozinc. J. Am. Chem. Soc. **1978**, 100, 5075–5080.

(41) Dorough, G. D.; Miller, J. R.; Huennekens, F. M. Spectra of the Metallo-Derivatives of $\alpha_{,}\beta_{,}\gamma_{,}\delta$ -Tetraphenylporphine. *J. Am. Chem. Soc.* **1951**, 73, 4315–4320.

(42) Sun, Z. C.; She, Y. B.; Zhou, Y.; Song, X. F.; Li, K. Synthesis, Characterization and Spectral Properties of Substituted Tetraphenylporphyrin Iron Chloride Complexes. *Molecules* 2011, *16*, 2960–2970.

(43) Giovannetti, R. The Use of Spectrophotometry UV-Vis for the Study of Porphyrins. *Macro To Nano Spectroscopy*; IntechOpen: 2012.

(44) Caplow, M. Kinetics of Carbamate Formation and Breakdown. J. Am. Chem. Soc. **1968**, 90, 6795–6803.

(45) Danckwerts, P. V. The Reaction of CO_2 with Ethanolamines. *Chem. Eng. Sci.* **1979**, 34, 443–446.

(46) Kortunov, P. V.; Siskin, M.; Baugh, L. S.; Calabro, D. C. In Situ Nuclear Magnetic Resonance Mechanistic Studies of Carbon Dioxide Reactions with Liquid Amines in Non-Aqueous Systems: Evidence for the Formation of Carbamic Acids and Zwitterionic Species. *Energy Fuels* **2015**, *29*, 5940–5966.

(47) Grodkowski, J.; Neta, P.; Fujita, E.; Mahammed, A.; Simkhovich, L.; Gross, Z. Reduction of Cobalt and Iron Corroles and Catalyzed Reduction of CO_2 . J. Phys. Chem. A **2002**, 106, 4772–4778.

(48) Dhanasekaran, T.; Grodkowski, J.; Neta, P.; Hambright, P.; Fujita, E. P-Terphenyl-Sensitized Photoreduction of CO_2 with Cobalt and Iron Porphyrins. Interaction between CO and Reduced Metalloporphyrins. J. Phys. Chem. A **1999**, 103, 7742–7748.

(49) Mondal, B.; Rana, A.; Sen, P.; Dey, A. Intermediates Involved in the $2e^{-}/2H^{+}$ Reduction of CO₂ to CO by Iron(0) Porphyrin. *J. Am. Chem. Soc.* **2015**, 137, 11214–11217.

(50) Shen, J.; Kolb, M. J.; Göttle, A. J.; Koper, M. T. M. DFT Study on the Mechanism of the Electrochemical Reduction of CO_2 Catalyzed by Cobalt Porphyrins. *J. Phys. Chem. C* 2016, 120, 15714–15721.

(51) Bhugun, I.; Lexa, D.; Savéant, J.-M. Catalysis of the Electrochemical Reduction of Carbon Dioxide by Iron(0) Porphyrins: Synergystic Effect of Weak Brönsted Acids. J. Am. Chem. Soc. **1996**, 118, 1769–1776.

(52) Nie, W.; McCrory, C. C. L. Electrocatalytic CO_2 Reduction by a Cobalt Bis(Pyridylmonoimine) Complex: Effect of Acid Concentration on Catalyst Activity and Stability. *Chem. Commun.* **2018**, *54*, 1579–1582.

(53) Costentin, C.; Robert, M.; Savéant, J. M. Catalysis of the Electrochemical Reduction of Carbon Dioxide. *Chem. Soc. Rev.* 2013, 42, 2423–2436.

(54) Hawecker, J.; Lehn, J.-M.; Ziessel, R. Electrocatalytic Reduction of Carbon Dioxide Mediated by Re(Bipy)CO₃Cl.Pdf. *J. Chem. Soc., Chem. Commun.* **1984**, 984, 328–330.

(55) Chen, L.; Guo, Z.; Wei, X.-G.; Gallenkamp, C.; Bonin, J.; Anxolabéhère-Mallart, E.; Lau, K.-C.; Lau, T.-C.; Robert, M. Molecular Catalysis of the Electrochemical and Photochemical Reduction of CO_2 with Earth-Abundant Metal Complexes. Selective Production of CO vs HCOOH by Switching of the Metal Center. *J. Am. Chem. Soc.* **2015**, *137*, 10918–10921.

(56) Chapovetsky, A.; Do, T. H.; Haiges, R.; Takase, M. K.; Marinescu, S. C. Proton-Assisted Reduction of CO_2 by Cobalt Aminopyridine Macrocycles. J. Am. Chem. Soc. **2016**, 138, 5765–5768.

(57) Lim, C. H.; Holder, A. M.; Musgrave, C. B. Mechanism of Homogeneous Reduction of CO_2 by Pyridine: Proton Relay in Aqueous Solvent and Aromatic Stabilization. *J. Am. Chem. Soc.* **2013**, 135, 142–154.

(58) Qiao, J.; Liu, Y.; Hong, F.; Zhang, J. A Review of Catalysts for the Electroreduction of Carbon Dioxide to Produce Low-Carbon Fuels; 2014; Vol. 43.

(59) Graphene, P.; Tripkovic, V.; Vanin, M.; Karamad, M.; Bjorketun, M. E.; Jacobsen, K. W.; Thygesen, K. S.; Rossmeisl, J. Electrochemical CO_2 and CO Reduction on Metal-Functionalized. *J. Phys. Chem. C* **2013**, *117*, 9187–9195.

(60) Wang, W. H.; Himeda, Y.; Muckerman, J. T.; Manbeck, G. F.; Fujita, E. CO_2 Hydrogenation to Formate and Methanol as an Alternative to Photo- and Electrochemical CO_2 Reduction. *Chem. Rev.* **2015**, *115*, 12936–12973.

(61) Kumar, S.; Wani, M. Y.; Arranja, C. T.; e Silva, J. de A.; Avula, B.; Sobral, A. J. F. N. Porphyrins as Nanoreactors in the Carbon Dioxide Capture and Conversion: A Review. *J. Mater. Chem. A* **2015**, 3, 19615–19637.

(62) Tripkovic, V.; Vanin, M.; Karamad, M.; Björketun, M. E.; Jacobsen, K. W.; Thygesen, K. S.; Rossmeisl, J. Electrochemical CO_2 and CO Reduction on Metal-Functionalized Porphyrin-like Graphene. J. Phys. Chem. C **2013**, 117, 9187–9195.

(63) Birdja, Y. Y.; Shen, J.; Koper, M. T. M. Influence of the Metal Center of Metalloprotoporphyrins on the Electrocatalytic CO_2 Reduction to Formic Acid. *Catal. Today* **2017**, *288*, 37–47.